

## **General Description**

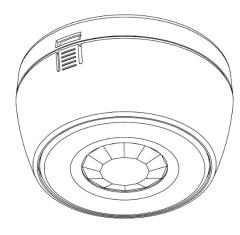


Figure 1: XD100 Surface Mount

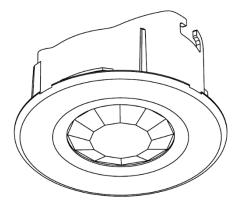


Figure 2: XD100 Flush Mount

- XD100 KNX Presence Detector is ideal for interior rooms such as medium to large-size offices, corridors, classrooms, conference and meeting rooms, parking buildings, warehouses and sport halls. Detector is available in two models; PD100 Presence Detector and MD100 Motion Detector with flush mounted and surface mounted versions.
- Constant light function can be applied in dependence of presence information thanks to integrated brightness sensor and movement sensor. XD100 regulates the ambient brightness to a defined brightness value.
- Lighting can be set to different brightness levels with corridor function based on occasions such as "motion detection, after movement, no action". Stay-on time can be changed the by end user.
- Air-conditioning and ventilation systems can be controlled by independent HVAC channel.
- Presence information can be sent to presence monitoring applications by independent presence channel.
- The EAE KNX XD100 (PD100 and MD100) can either used as a standalone device or master-slave device (parallel operation with other sensors) according to necessity of project.
- XD100 enables fully-automatic and semi-automatic lighting control.
- Test and calibration mode allows for easy installation.
- The device does not require an additional power supply.

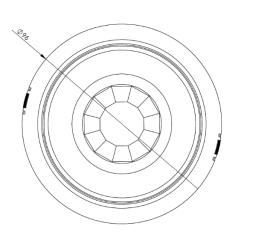


## **Technical Data**

Type of protection	IP 20	EN 60 529
	IP 44 (optional for Surface series only)	
Safety class	II	EN 61 140
Power supply:	Voltage	21V 30V DC, KNX line
	Current consumption	< 10 mA
Application Area		Interior rooms
Sensor Type		Passive infrared
Installation	Location	Ceiling
	Recommended height	2,5m – 5m
Detection	PD100 (at height of 2,5 m)	Seated person 6 m
		Walking person 7 m
	PD100 (at height of 3 m)	Seated person 6.5 m
		Walking person 8 m
	MD100 (at height of 2.5 m)	Walking person 9 m
	MD100 (at height of 3 m)	Walking person 11 m
	MD100 (at height of 5.5 m)	Walking person 18 m
	Area	64 m <sup>2</sup>
	Angle	360°
	Light level	1 – 1000 lux
Additional channels		Brightness, presence channel, HVAC channel
Parallel operation		Master/Master, Slave/Master
Operating elements	LED (red) and button	For physical address
Temperature range	Ambient	-5° C + 45° C
	Storage	-25° C + 55° C
	Transport	-25° C + 70° C
Dimensions	Outer x Inner x Depth	-90 x 74 x 51 mm
Weight	0.06 kg	
Вох	Plastic, polycarbonate, colour white	
CE	In accordance with the EMC	
	guideline and low voltage	
Application program	Communications objects	Number of addresses(max)
	44	254

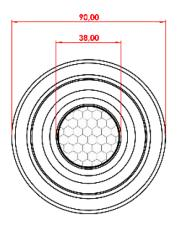


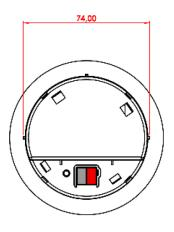
## **Scale Drawings**

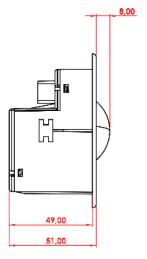




Drawing 1: XD100 Surface Mount







Drawing 2: XD100 Flush Mount